

'Z Bend' Lead Subminiature SMD LED

VL K628

Description

This series of leaded SMD LED is also known as Subminiature LED. There are 'Gull Wing', 'Yoke Bend' and 'Z Bend' type of lead forming but straight lead is available as well. The dice used in this series (Red /Geen / Yellow is AlGalnP rather than the conventional GaP and GaAsP/GaP. The advantages of AlGalnP are low power consumption and obtaining high luminous intensity under low current driving condition.



Applications

- Industrial control systems signal indicator
- Automotive features
- Front panel indicator
- Status indication





Electronic Optical Characteristics (at 20mA):

	Part Number	Emitted Color		λ (nm)		Lens	lv(mcd)		View	VF(V)	
	Part Number			λd	λр	Color	Min.	Тур.	Angle	Тур.	Max.
Ī	VL K628	Yellow		589	591	Clear	450	630	25	2.0	2.4

Absolute Maximum Ratings (at Ta=25°C)

P _D (mW)	IFP(mA)	IF(mA)	Solder Temp(℃)	IR (uA)@V _{R=} 5V	Topr(℃)	Tstg(℃)
60	100*	25	260 ± 5 for 5 sec.	10	-40~+85	-40~+100

Note: Please take note the Absolute Maximum Rating values. Any operation beyond the specify ratings in this table will result degradation of LED life-span and may cause LED to fail.

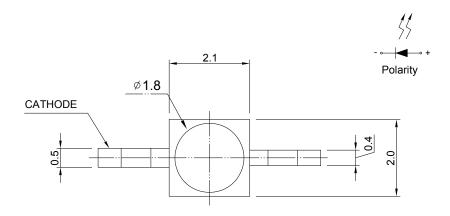
*IFP: Peak Forward Current under 1/10 duty, 1KHz condition

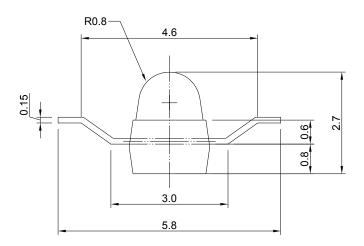
Version: 2.0 Spec: VL K628 Page 1 of 5



Package Dimension:

unit: mm





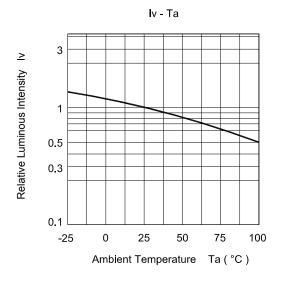
Notes:

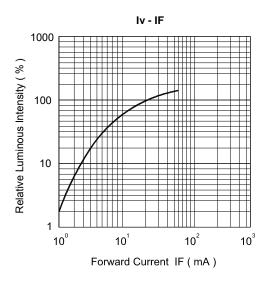
- 1. All dimensions are millimeters.
- 2. Tolerance is \pm 0.2mm unless otherwise specified.
- 3. Specifications are subject to change without notice.

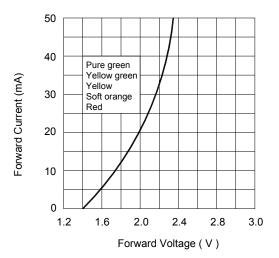
Version:2.0 Spec: VL K628 Page 2 of 5

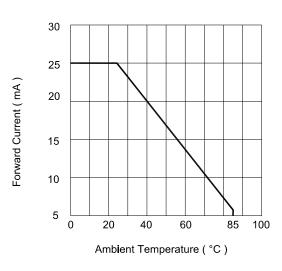


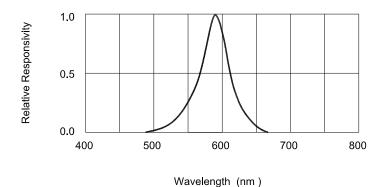
Optical Characteristics Curves







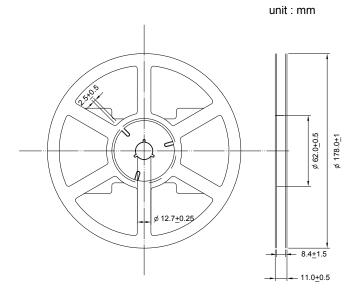




Version: 2.0 Spec: VL K628 Page 3 of 5

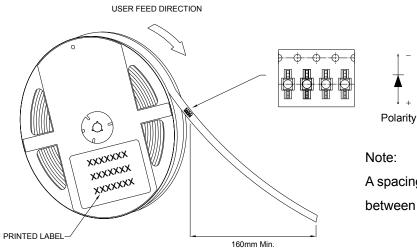


Reel Dimension:



Note:

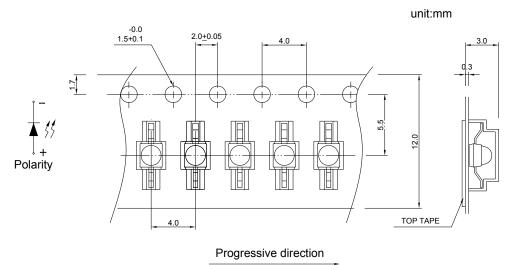
Available in 8mm carrier tape on 178mm diameter reels. (1000 pieces)



Note:

A spacing of approximately 160mm between the front edge of tape

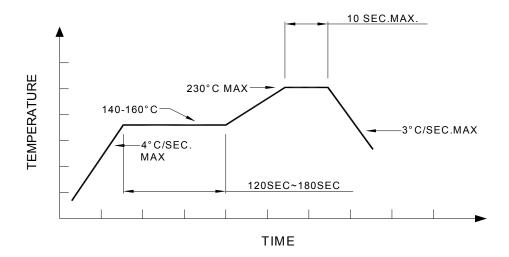
Tape Dimension:



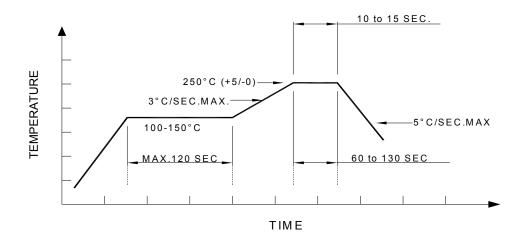
Version: 2.0 Spec: VL K628 Page 4 of 5



Recommended re-flow soldering profile:



Recommended Pb-free re-flow soldering profile:



Note:

All the specifications listed in this data sheet are suitable for general electronic equipment, office equipment and communication devices. Kindly consult Sales Representatives for specific reliabilities request, Forward Voltage, Luminous Intensity, Wavelength, Radiant Power or Viewing Angle.

Version:2.0 Spec: VL K628 Page 5 of 5