

PRODUCT DATA SHEET



REFERENCE: 23043 **DATE:** 06/05/2014 **REV:** 0 **PAGE N°** 1/2

DESCRIPTION: CA14FV15-100KA2020 LV10 SH RT-RO LA3%

Customer Approval :	Date:	Name:	Signature:

ELECTRICAL PARAMETERS AT 23°C ±5°C AND 40% TO 70% HR:

Nominal Resistance 100K Ohm

Resistance Tolerance $\pm 20\%$

Maximum Power at 50°C 0,25W

Resistance Law Linear. Absolute Linearity 3%

Temperature Coefficient 500 ppm/°C

Temperature Range -25°C to +70°C

Contact Resistance <5% RN

Contact Resistance Variation < 3%RN

Electrical Angle 245°±20°

MECHANICAL PARAMETERS:

Wiper Torque < 2,5Ncm

Angle Of Rotation $265^{\circ}\pm5^{\circ}$

Max. Torque At End Stop 10Ncm

Max. Push And Pull On The rotor 50N

Dimensional Part's See drawing N° PLANO 02-0738

Wiper Position On Delivery At 50%±15°

Operational Life 10.000 Cycles

Rotor Colour Red

MATERIALS

HOUSING TERMINALS TINNED STEEL



PRODUCT DATA SHEET



REFERENCE: 23043 **DATE:** 06/05/2014 **REV:** 0 **PAGE N°** 2/2

DESCRIPTION: CA14FV15-100KA2020 LV10 SH RT-RO LA3%

TEST:

Thermal Cycling $\pm 2.5\%$

Initial measure of the resistance value at standard conditions. Put the potentiometers 16h at T^a 85°C follow that 2h at T^a -25C. Measuring of the value variation after 24 in standard conditions. Typical variation of value (95% confidence)

Load Life +0%, -5%

Environmental conditions: T^a 50°C. Voltage applied: The maximum admissible for each value related to the maximum power (See our brochure to check the maximum power for each type of potentiometers). Measures: : Initial measure of the resistance value at standard conditions. Measuring the resistance value at 100h, 250h, 500h and 1.000h to check the advance. The potentiometers are stabilised at 23°C, 50% Hr during 24 hours, and, afterwards they resistance is measured for every time. Typical variation of value (95% confidence)

Mechanical (cycles) ±5%

Environmental conditions 23°C. Cycles: 10.000. Speed: 10 rpm. Typical variation of value (95% confidence)

Soldering Effect $\pm 1\%$

Initial measure of the resistance value at standard conditions. Immerse the potentiometers at $350^{\circ} \pm 10$ C during 2 sg. The potentiometers are stabilised at 23°C, 50% Hr during 24 hours, and, afterwards they resistance is measured Typical variation of value (95% confidence)

Storage (3 years) $\pm 3\%$

Initial measure of the resistance value at standard conditions. Store the potentiometers during 3 years at 23°C, 50% Hr. Measuring of the total variation of value at 1st year, 2nd year and 3rd year. Typical variation of value after 3 years (95% confidence)

Damp Heat +5%, -2%

Environmental conditions: T^a 40°C, Hr 95%. Measures: Initial measure of the resistance value at standard conditions. Measuring the resistance value at 100h, 250h, and 500h to check the advance. The potentiometers are stabilised at 23°C, 50% Hr during 24 hours, and, afterwards they resistance is measured for every time. Typical variation of value (95% confidence)

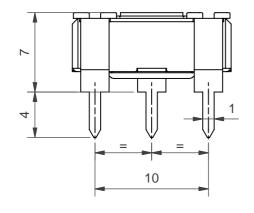
ANNEXED

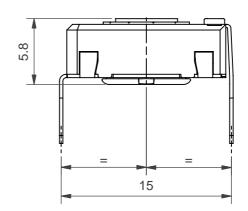
Drawing Code N° PLANO 02-0738

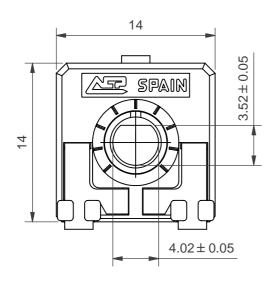
Modifications to customer's specific requirements will be discussed and agreed with the customer. General specifications that are also shown on the catalogue -and which are not customer specific- will be updated on www.acptechnologies.com General specifications are for reference only and are subject to change without notice.

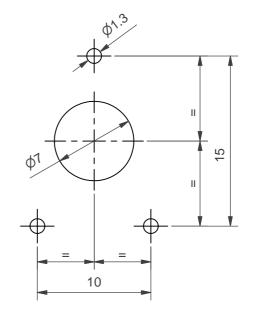
The information contained in this document is confidential. It cannot be copied, disclosed or relayed partially or in full in any format, to third parties without the written consent of ACP.

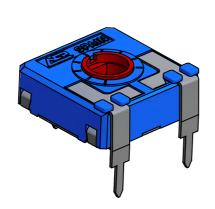


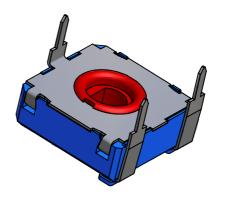












				Creado Revisado	Fecha 10/06/2010	Nombre CEM	ARAGONESA DE COMPONENTES PASIVOS S.A.	Referencia Artículo
				TOLERANCIA GENERAL Angular / Lineal ±1° <1 ±0,1 110 ±0,3	ERAL		CA14FV15 RT-RO	Revisión
Estado	Cambios	Fecha	Nombre		<1 ±0,1 110 ±0,3 >10 ±0,5			Nº Plano 02-0738