THI 華興變壓器制造廠有限公司 WAH HING TRANSFORMER MFY. LTD.

香港九龙官塘兴业街15-17号中美中心A座12-13楼

12&13/F, Blk. A, Chung Mei Centre, 15-17 Hing Yip St., Kwun Tong, Kowloon, Hong Kong Tel: 852-2341 2297 Fax: 852-2341 5941 E-mail: mkt@wahhing.com.hk

SPECIFICATION FOR APPROVAL								
Customer: Ivent Solutions Limited								
Customer P/N:	Customer Rev.:							
Customer Model No.:	Customer ID: 1051							
Wah Hing Model No.: S0184	Wah Hing Rev.: 03							
Article: SWITCHING POWER SUPPLY(AC-DC)								
Standard: CB/CE/SAA/ETL/I	Safety No.:							
Catalog No.:		Date: 17-Jan-20						
Remarks: Please note items listed in page.2 that requires your consent for deviation.								
Eng. Dept. 刘忠洁	Eng. Dept. 易文彬	Eng. Dept. 叶文广						
Designed/Maker	Checked by	Approved by						
Please evaluate the samples, sign this approval sheet and return to WAH HING Approved Rejected Conditional Approved								
Comments:								
Customer Approved by	Signature & Date							

WAH HING TRANSFORMER MFY. LTD. PRODUCT SPECIFICATION

Deviation and History

Please note items listed below does not meet your specifications and requires your consent for deviation:

Item	Customer specification	Suggestion specification

	•						
	update 8.5 Dimensions And Diagram update Size update 10.0 APPENDIX			Z J LIU	17-Jan-20		
		update 9.0 PROPOSED ARTWORK MARKING					
	02	9.0 PROPOSED ARTWORK MARKING	update data plate content	Z J .LIU	27-Sep-18		
	01	update data plate content		Issac wu	14-Sep-17		
	00	First issue.		X.W.Liu	12-Sep-16		
Item	Rev	Description		Sign	Date		
History							
Customer P/N: Wah Hing Model No.: S01845A							

THI 華興變壓器制造廠有限公司 WAH HING TRANSFORMER MFY. LTD. PRODUCT SPECIFICATION

INDEX

- 1.0 INTRODUCTION
- 2.0 INPUT CHARACTERISTICS
- 3.0 OUTPUT CHARACTERISTICS
- 4.0 PROTECTION FUNCTION
- 5.0 ENVIRONMENTAL CONDITIONS
- 6.0 SAFETY AND EMC STANDARD
- 7.0 RELIABILITY AND QUALITY CONTROL
- 8.0 MECHANICAL
- 9.0 PROPOSED ARTWORK MARKING
- 10.0 APPENDIX

THT 華興變壓器制造廠有限公司

WAH HING TRANSFORMER MFY. LTD. PRODUCT SPECIFICATION

1.0 INTRODUCTION

The document specifies the AC/DC switching power supply with one output, the total output power is 7.5W Max. The unit meet RoHS directive of the European Union. The unit meet US Department of Energy (DoE) Proposed Rule for External Power Supplies level VI.

2.0 INPUT CHARACTERISTICS

2.1 Input Voltage : AC100-240 V Performance guarantee

Input Voltage Range : AC90-264 V

2.2 Input Current : 0.3Arms max. @ AC100-240 V full load

2.3 Operating Frequency : 50-60 Hz Operating Frequency Range : 47-63 Hz

2.4 Standby Power : ≤ 0.1 W @ AC100-240VAC 60/50Hz

2.5 Input Fuse : 4.7Ω 1W fusible resistor

2.6 Input Connector : US/EU/UK/AU Interchangeable Plug

3.0 OUTPUT CHARACTERISTICS

3.1 Output Voltage : DC24.0V+/-5% @ AC100-240VAC Load0A

DC24.0V+/-5% @ AC100-240VAC Load0.31A

3.2 Output Current

Rated loading current : 310 mA Minimum loading current : 0 A

3.3 Ripple and Noise : 240 mV $_{p\text{-}p}$ max. @ AC100-240VAC full load

Ambient temp. 25 ℃

The measurement for differential ripple and noise the output will be using oscilloscope, with 20MHz bandwidth. A 10uF electrolytic capacitor and a 0.1uF ceramic capacitor should be parallel with output load.

【H/ 華興變壓器制造廠有限公司

WAH HING TRANSFORMER MFY. LTD. PRODUCT SPECIFICATION

3.4 Average Efficiency : 80.2 % min. @ AC115/230VAC After temperature is saturated, measurement be made at DC cord output terminals. Efficiency is averaged over 25%, 50%, 75%, 100% of load.

3.5 Line Regulation : $\leq \pm 5\%$ @ AC100-240VAC full load

3.6 Load Regulation : $\leq \pm 10\%$ @AC100-240VAC 60/50Hz

3.7 Hold-up Time : 10mS min @ AC100-240VAC full load During operation, cut off the primary power source until the 90% rated output voltage is falled.

3.8 Start up time : 5S max @AC100-240VAC 60/50Hz

During turn on output voltage shall not exceed its nominal voltage by more than 10% and all output shall reach their steady state values within 3seconds of turn on.

4.0 PROTECTION FUNCTION

4.1 Over-current Protection : 0.8 Amax @AC100-240VAC 60/50Hz

The power supply shall be hiccupped when any output operating in overload condition (set@ MAX2.0A) under any line condition for an indefinite period of time the power supply shall be auto recovered when the fault condition is removed.

4.2 Short circuit protection :

The power supply shall be hiccupped and no damage shall be occurred when any output operating in over temperature conditions under any line conditions for an indefinite period of time the power supply shall be auto recovered when the fault condition is removed.

【H/ 華興變壓器制造廠有限公司

WAH HING TRANSFORMER MFY. LTD. PRODUCT SPECIFICATION

5.0 ENVIRONMENTAL CONDITION

5.1 Non-operation

5.1.1 Ambient temperature : $-20-70 \,^{\circ}$ C

5.1.2 Relative humidity : 10-90 %

The power supply shall be capable of withstanding the above environmenta conditions for extended periods of time, without sustaining electrical and/or mechanical damage and subsequently operational deficiencies.

5.2 Operating

5.2.1 Ambient temperature : $0-40 \,^{\circ}\text{C}$

5.2.2 Relative humidity : 20-80 %

The power supply shall be capable of operating continuously in any mode without performance deterioration in the above environmental condition.

6.0 SAFETY AND EMC STANDARD

6.1 Safety standard : CB/CE/SAA/ETL/IEC60950-1

6.2 EMC Standard : EN55022 class B, FCC Part 15 Class B

6.3 Immunity to electrostatic discharge(ESD) according : EN61000-4-2

6.4 Immunity to radiated electromagnetic field according : EN61000-4-3

6.5 Immunity to electrical fast transients(burst) according : EN61000-4-4

6.6 Surge capability according : EN61000-4-5

6.7 Immunity to conducted disturbances, induced by radio frequent fields according: EN61000-4-6

6.8 Immunity to voltage dips short interruptions and voltage variations, test according : EN61000-4-11

【H/ 華興變壓器制造廠有限公司

WAH HING TRANSFORMER MFY. LTD. PRODUCT SPECIFICATION

6.9 Dielectric strength : AC3000V 60S Cut off current 5mA

Primary to secondary

6.10 Insulation Resistance : DC500V 60S $10M\Omega$ MIN

Primary to secondary

7.0 RELIABILITY AND QUALITY CONTROL

7.1 Burn-in

7.1.1Burn-in Ambient temperature : $40 \,^{\circ}$ C

7.1.2 Burn-in Time : 2-4 hr.

AC source 230Vac/50Hz, 80-100% loading.

7.2 MTBF(mean Time Between Failure)(MIL-HDBK-217F)

MTBF 100000 hr @230V Ambient temp 40°C

8.0 MECHANICAL

8.1 Case

8.1.1 Case Material : Plastic

8.1.2 Case Dimension : L62*W39.2*H31.8 mm

8.1.3 Case Colour : Black

8.2 Weight(Adaptor unit) : 138 g (about)

8.3 Input plug type : US/EU/UK/AU Interchangeable Plug

8.4 Output terminal

8.4.1 Output cord : UL2468 AWG22 1500+/-50mm

out of case

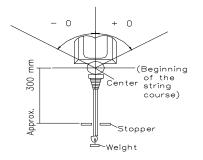
8.4.2 Output plug type : 1.0*5.5*9.0 mm, straight female

8.4.3 Output plug center polarity : + (Positive)

▼HV 華興變壓器制造廠有限公司

WAH HING TRANSFORMER MFY. LTD. PRODUCT SPECIFICATION

8.4.4 Flexibility test

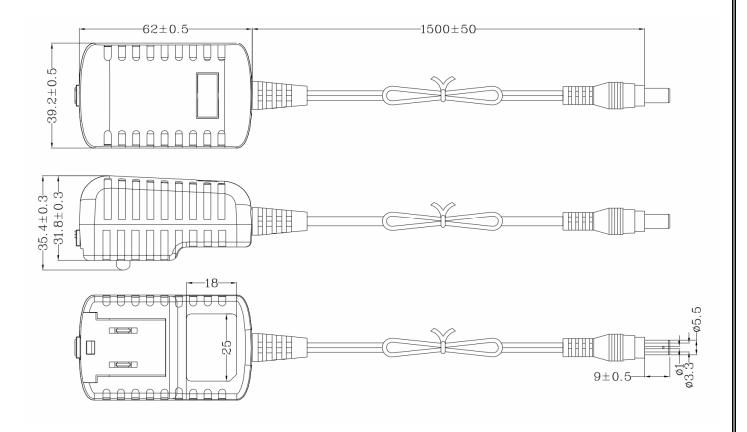


SR: 1200 Cycles, loading 200g

DC Plug: 600 Cycles, loading 200g

Bend in obverse at rate 20 time/min. and at an angle of $\pm 60^{\circ}$. Number of broken wire . Disconnection rate of the wire shall be 30% or less. and no abnormality on appearance.

8.5 Dimensions And Diagram



Notice:

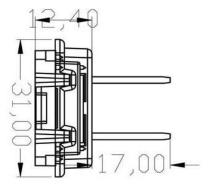
1. Unit: mm

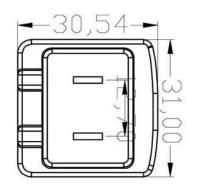
2. The otherwise tolerance is follows: ± 0.2

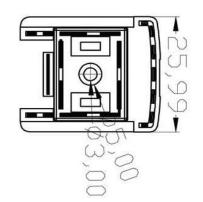
VH/ 華興變壓器制造廠有限公司

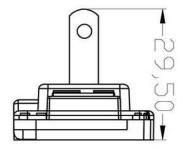
WAH HING TRANSFORMER MFY. LTD. PRODUCT SPECIFICATION

8.5.1 US Plug Dimensions and Diagram

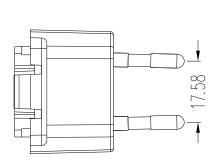


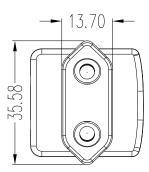


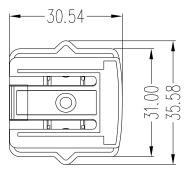


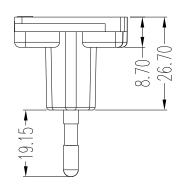


8.5.2 EU Plug Dimensions and Diagram







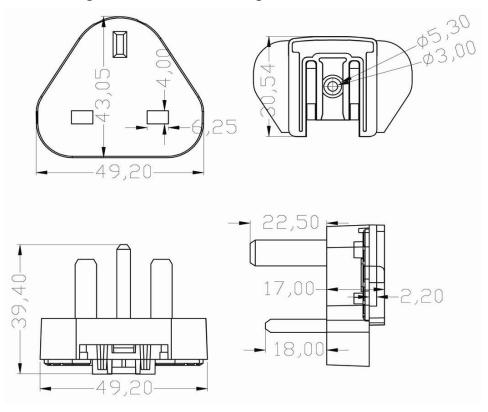


Customer P/N:

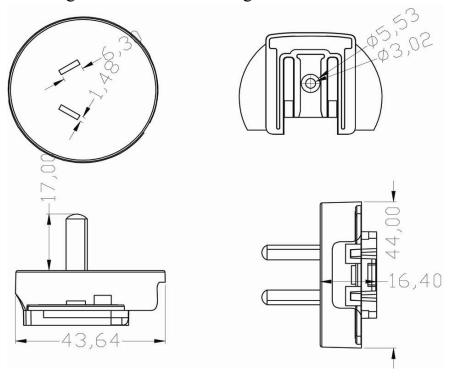
Wah Hing Model No.: S01845A

WAH HING TRANSFORMER MFY. LTD. PRODUCT SPECIFICATION

8.5.3 UK Plug Dimension and Diagram



8.5.4 AU Plug Dimensions and Diagram



■ 華興變壓器制造廠有限公司

WAH HING TRANSFORMER MFY. LTD. PRODUCT SPECIFICATION

9.0 PROPOSED ARTWORK MARKING I.T.E. Power Supply Model: PS07-240031-EXC Input: 100-240V ∼ 50/60Hz 0.3A Output: 24.0V == 0.3A 7.5W(LPS) Conforms to UL Std.60950-1 Certified to CSA Std. C22.2 No. 60950-1 Wah Hing Transformer Mfy. Ltd. WWYY 12-13/F.,Blk A,Chung Mei Certre,15-17 Hing Yip St,Kwun Tong,HK Made in China RISK OF ELECTRICAL SHOCK DRY LOCATION USE ONLY FIT MAINS INPUT PLUG **BEFORE USE** WW=week, YY=year Notice: 1. Unit mm 2. Scale None Using laser printing. 3. Material 4. The otherwise tolerance is follows: ± 0.2 Customer P/N: Wah Hing Model No.: S01845A

YH/ 華興變壓器制造廠有限公司

WAH HING TRANSFORMER MFY. LTD. PRODUCT SPECIFICATION

